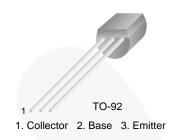


BC546 / BC547 / BC548 / BC549 / BC550 NPN Epitaxial Silicon Transistor

Features

- Switching and Amplifier
- High-Voltage: BC546, V_{CEO} = 65 V
- Low-Noise: BC549, BC550
- Complement to BC556, BC557, BC558, BC559, and BC560



Ordering Information

Part Number	Marking	Package	Packing Method	
BC546ABU	BC546A	TO-92 3L	Bulk	
BC546ATA	BC546A	TO-92 3L	Ammo	
BC546BTA	BC546B	TO-92 3L	Ammo	
BC546BTF	BC546B	TO-92 3L	Tape and Reel	
BC546CTA	BC546C	TO-92 3L	Ammo	
BC547ATA	BC547A	TO-92 3L	Ammo	
BC547B	BC547B	TO-92 3L	Bulk	
BC547BBU	BC547B	TO-92 3L	Bulk	
BC547BTA	BC547B	TO-92 3L	Ammo	
BC547BTF	BC547B	TO-92 3L	Tape and Reel	
BC547CBU	BC547C	TO-92 3L Bulk		
BC547CTA	BC547C	TO-92 3L	Ammo	
BC547CTFR	BC547C	TO-92 3L Tape and F		
BC548BU	BC548	TO-92 3L Bulk		
BC548BTA	BC548B	TO-92 3L Ammo		
BC548CTA	BC548C	TO-92 3L	-92 3L Ammo	
BC549BTA	BC549B	TO-92 3L Ammo		
BC549BTF	BC549B	TO-92 3L Tape and Reel		
BC549CTA	BC549C	TO-92 3L Ammo		
BC550CBU	BC550C	TO-92 3L	Bulk	
BC550CTA	BC550C	TO-92 3L	Ammo	

November 2014

Absolute Maximum Ratings

Stresses exceeding the absolute maximum ratings may damage the device. The device may not function or be operable above the recommended operating conditions and stressing the parts to these levels is not recommended. In addition, extended exposure to stresses above the recommended operating conditions may affect device reliability. The absolute maximum ratings are stress ratings only. Values are at $T_A = 25^{\circ}$ C unless otherwise noted.

Symbol	Parameter		Value	Unit	
		BC546	80		
V _{CBO}	Collector-Base Voltage	BC547 / BC550	50	V	
		BC548 / BC549	30		
		BC546	65		
V _{CEO}	Collector-Emitter Voltage	BC547 / BC550	45	V	
		BC548 / BC549	30		
V	Emitter-Base Voltage	BC546 / BC547	6	- V	
V _{EBO}	Liniter-base voltage	BC548 / BC549 / BC550	5		
Ι _C	Collector Current (DC)		100	mA	
P _C	Collector Power Dissipation		500	mW	
TJ	Junction Temperature		150	°C	
T _{STG}	Storage Temperature Range		-65 to +150	°C	

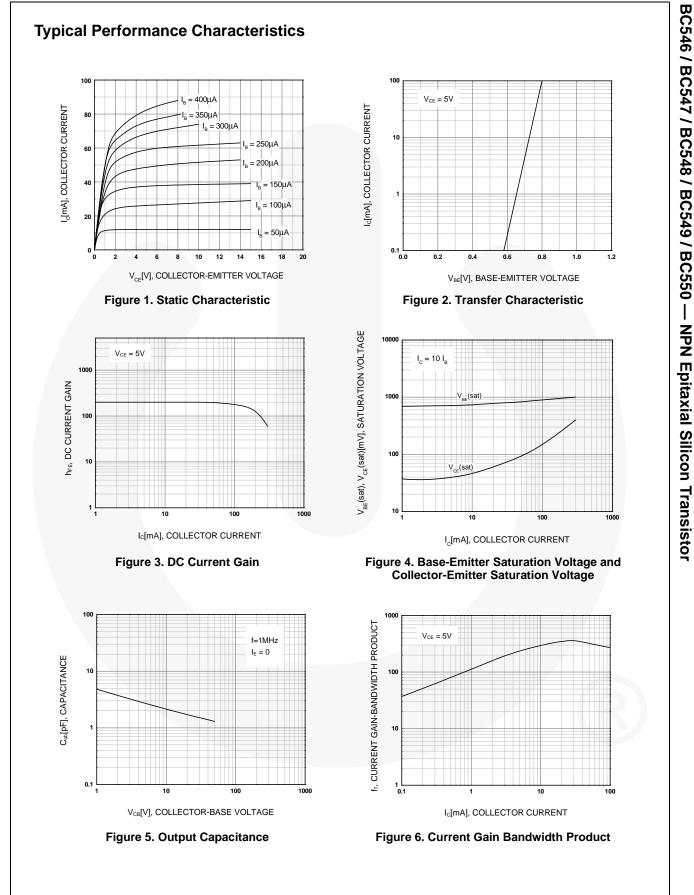
Electrical Characteristics

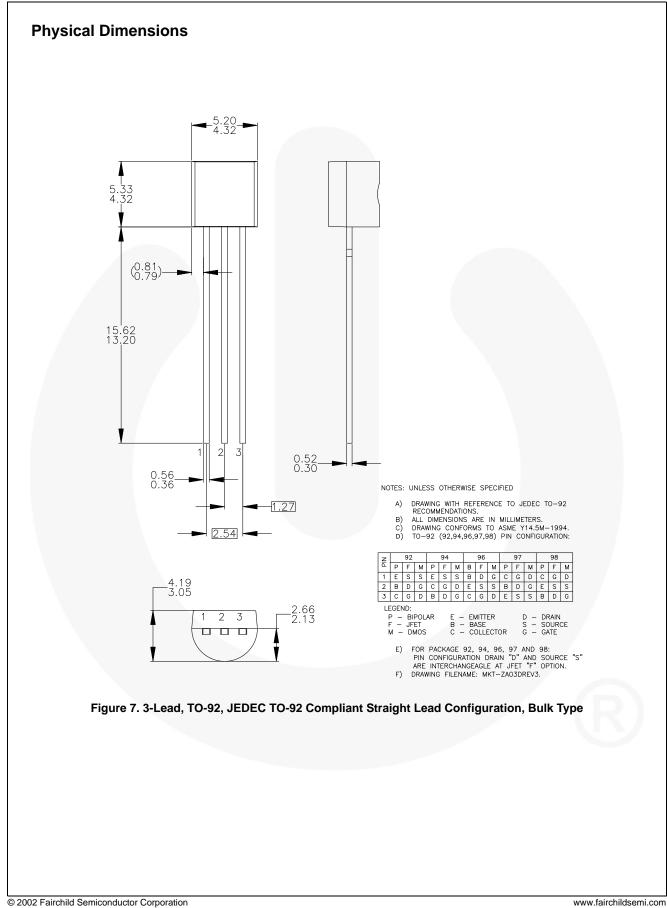
Values are at $T_A = 25^{\circ}C$ unless otherwise noted.

Symbol		Parameter	Conditions	Min.	Тур.	Max.	Unit
I _{CBO}	Collector Cut-Off Current		$V_{CB} = 30 \text{ V}, I_{E} = 0$			15	nA
h _{FE}	DC Current Gain		$V_{CE} = 5 \text{ V}, \text{ I}_{C} = 2 \text{ mA}$	110		800	
Collector		r-Emitter Saturation	$I_{\rm C} = 10$ mA, $I_{\rm B} = 0.5$ mA		90	250	mV
V _{CE} (sat) Voltage		$I_{\rm C} = 100 \text{ mA}, I_{\rm B} = 5 \text{ mA}$		250	600		
V _{BE} (sat) Base-En	aittor Soturation Voltago	$I_{\rm C} = 10$ mA, $I_{\rm B} = 0.5$ mA		700		m)/	
	nitter Saturation Voltage	I _C = 100 mA, I _B = 5 mA		900		mV	
)/ (an)	V _{BE} (on) Base-Emitter On Voltage		$V_{CE} = 5 \text{ V}, I_{C} = 2 \text{ mA}$	580	660	700	mV
V _{BE} (on) Base-En	niller On vollage	$V_{CE} = 5 \text{ V}, I_{C} = 10 \text{ mA}$			720		
f _T	Current Gain Bandwidth Product		$V_{CE} = 5 \text{ V}, I_{C} = 10 \text{ mA},$ f = 100 MHz		300		MHz
C _{ob}	Output Capacitance		$V_{CB} = 10 \text{ V}, I_E = 0, f = 1 \text{ MHz}$		3.5	6.0	pF
C _{ib}	Input Capacitance		V _{EB} = 0.5 V, I _C = 0, f = 1 MHz		9		pF
	NF Noise Figure	BC546 / BC547 / BC548	V _{CE} = 5 V, I _C = 200 μA,		2.0	10.0	
		BC549 / BC550	f = 1 kHz, $R_G = 2 k\Omega$		1.2	4.0	dB
INF		BC549	V _{CE} = 5 V, I _C = 200 μA,		1.4	4.0	uБ
		BC550	$R_{G} = 2 \text{ k}\Omega$, f = 30 to 15000 MHz		1.4	3.0	

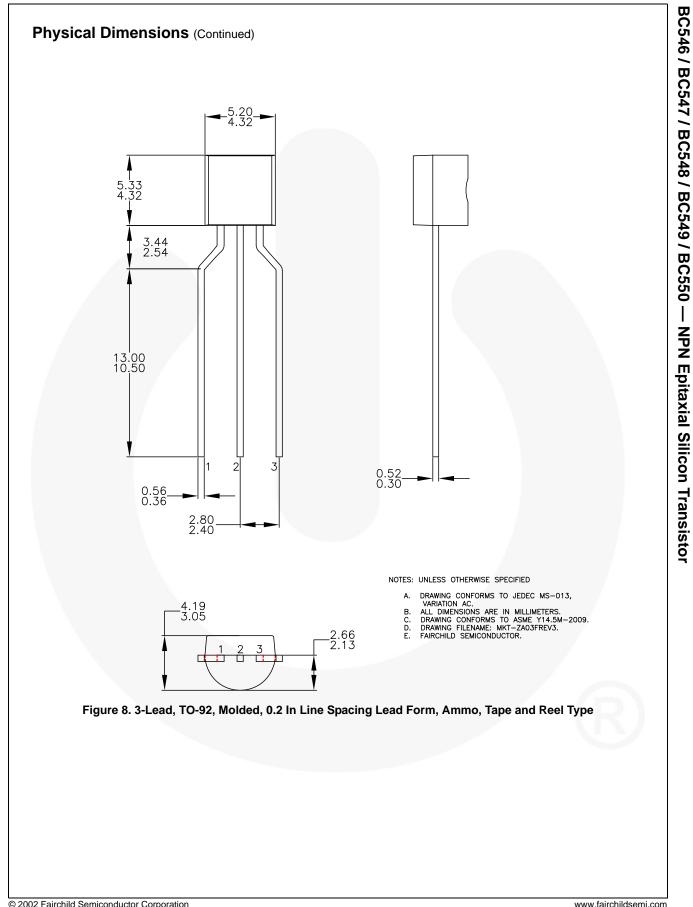
h_{FE} Classification

Classification	Α	В	C
h _{FE}	110 ~ 220	200 ~ 450	420 ~ 800





BC546 / BC547 / BC548 / BC549 / BC550 — NPN Epitaxial Silicon Transistor



FAIRCHILD. TRADEMARKS The following includes registered and unregistered trademarks and service marks, owned by Fairchild Semiconductor and/or its global subsidiaries, and is not intended to be an exhaustive list of all such trademarks. AccuPower™ F-PFS™ **OPTOPLANAR[®]** Awinda **FRFET**[®] AX-CAP®* Global Power Resource ® TinyBoost® BitSiC™ GreenBridge™ TinyBuck® PowerTrench[®] Build it Now™ Green FPS™ TinyCalc™ PowerXS™ TinyLogic® CorePLUS™ Green FPS™ e-Series™ Programmable Active Droop™ CorePOWER™ Gmax™ TINYOPTO™ QFET **CROSSVOLT™** TinyPower™ GTO™ QS™ TinyPWM™ CTI ™ IntelliMAX™ Quiet Series™ TinvWire™ Current Transfer Logic™ RapidConfigure™ **DEUXPEED**[®] TranSiC™ Making Small Speakers Sound Louder ⊃™ Dual Cool™ and Better TriFault Detect™ Saving our world, 1mW/W/kW at a time™ EcoSPARK[®] TRUECURRENT®* MegaBuck™ SignalWise™ EfficientMax™ MICROCOUPLER™ μSerDes™ SmartMax™ ESBC™ MicroFET™ SMART START™ F R MicroPak™ Solutions for Your Success™ MicroPak2™ UHC Fairchild® SPM[®] MillerDrive™ Ultra FRFET™ Fairchild Semiconductor® STEALTH™ MotionMax™ UniFET™ FACT Quiet Series™ SuperFET[®] MotionGrid® VCX™ SuperSOT™-3 **FACT[®]** FAST® MTi[®] VisualMax™ SuperSOT™-6 MTx® VoltagePlus™ FastvCore™ SuperSOT™-8 MVN® XS™ SupreMOS® FETBench™ mWSaver® Xsens™ **FPS™** SyncFET™ OptoHiT™ 仙童™ Sync-Lock™ **OPTOLOGIC®**

* Trademarks of System General Corporation, used under license by Fairchild Semiconductor.

DISCLAIMER

FAIRCHILD SEMICONDUCTOR RESERVES THE RIGHT TO MAKE CHANGES WITHOUT FURTHER NOTICE TO ANY PRODUCTS HEREIN TO IMPROVE RELIABILITY, FUNCTION, OR DESIGN. TO OBTAIN THE LATEST, MOST UP-TO-DATE DATASHEET AND PRODUCT INFORMATION, VISIT OUR WEBSITE AT <u>HTTP://WWW.FAIRCHILDSEMI.COM</u>. FAIRCHILD DOES NOT ASSUME ANY LIABILITY ARISING OUT OF THE APPLICATION OR USE OF ANY PRODUCT OR CIRCUIT DESCRIBED HEREIN; NEITHER DOES IT CONVEY ANY LICENSE UNDER ITS PATENT RIGHTS, NOR THE RIGHTS OF OTHERS. THESE SPECIFICATIONS DO NOT EXPAND THE TERMS OF FAIRCHILD'S WORLDWIDE TERMS AND CONDITIONS, SPECIFICALLY THE WARRANTY THEREIN, WHICH COVERS THESE PRODUCTS.

LIFE SUPPORT POLICY

FAIRCHILD'S PRODUCTS ARE NOT AUTHORIZED FOR USE AS CRITICAL COMPONENTS IN LIFE SUPPORT DEVICES OR SYSTEMS WITHOUT THE EXPRESS WRITTEN APPROVAL OF FAIRCHILD SEMICONDUCTOR CORPORATION.

As used herein:

- Life support devices or systems are devices or systems which, (a) are intended for surgical implant into the body or (b) support or sustain life, and (c) whose failure to perform when properly used in accordance with instructions for use provided in the labeling, can be reasonably expected to result in a significant injury of the user.
- A critical component in any component of a life support, device, or system whose failure to perform can be reasonably expected to cause the failure of the life support device or system, or to affect its safety or effectiveness.

ANTI-COUNTERFEITING POLICY

Fairchild Semiconductor Corporation's Anti-Counterfeiting Policy. Fairchild's Anti-Counterfeiting Policy is also stated on our external website, www.fairchildsemi.com, under Sales Support.

Counterfeiting of semiconductor parts is a growing problem in the industry. All manufacturers of semiconductor products are experiencing counterfeiting of their parts. Customers who inadvertently purchase counterfeit parts experience many problems such as loss of brand reputation, substandard performance, failed applications, and increased cost of production and manufacturing delays. Fairchild is taking strong measures to protect ourselves and our customers from the proliferation of counterfeit parts. Fairchild strongly encourages customers to purchase Fairchild parts either directly from Fairchild or from Authorized Fairchild Distributors who are listed by country on our web page cited above. Products customers buy either from Fairchild directly or from Authorized Fairchild Distributors are genuine parts, have full traceability, meet Fairchild's quality standards for handling and storage and provide access to Fairchild's full range of up-to-date technical and product information. Fairchild and our Authorized Distributors will stand behind all warranties and will appropriately address any warranty issues that may arise. Fairchild will not provide any warranty coverage or other assistance for parts bought from Unauthorized Sources. Fairchild is committed to combat this global problem and encourage our customers to do their part in stopping this practice by buying direct or from authorized distributors.

PRODUCT STATUS DEFINITIONS

Datasheet Identification	Product Status	Definition
Advance Information	Formative / In Design	Datasheet contains the design specifications for product development. Specifications may change in any manner without notice.
Preliminary	First Production	Datasheet contains preliminary data; supplementary data will be published at a later date. Fairchild Semiconductor reserves the right to make changes at any time without notice to improve design.
No Identification Needed	Full Production	Datasheet contains final specifications. Fairchild Semiconductor reserves the right to make changes at any time without notice to improve the design.
Obsolete	Not In Production	Datasheet contains specifications on a product that is discontinued by Fairchild Semiconductor. The datasheet is for reference information only.

Rev. 172

Mouser Electronics

Authorized Distributor

Click to View Pricing, Inventory, Delivery & Lifecycle Information:

Fairchild Semiconductor:

BC547BNMBU BC547B_L34Z BC547_J22Z BC547ATAR BC547CBU BC547BTA BC547BTF BC547TFR BC547ABU BC547BU BC547TF BC547TA BC547BBU BC547_J61Z BC547CTFR BC547CTAR BC547CNMBU BC547B_S00Z BC547_D27Z BC547_D75Z BC547A_D11Z BC547B_D11Z BC547B_D26Z BC547B_D27Z BC547B_D74Z BC547C_D11Z BC547C_D27Z BC547CTF BC547ATA BC547BTAR BC547 BC547CTA BC547TAR BC547B BC547BTFR BC547A BC547C BC547A_J35Z BC547C_J35Z BC547F_J35Z BC547B_J35Z BC547A_Q BC547C_Q BC547_Q BC547ATA_Q BC547BTFR_Q BC547B_Q BC547CTF_Q BC547TAR_Q