

MOSFET Maximum Ratings T_J = 25°C unless otherwise noted.

Symbol	Parameter		Ratings	Units	
V _{DSS}	Drain-to-Source Voltage		60	V	
V _{GS}	Gate-to-Source Voltage		±20	V	
	Drain Current - Continuous (V _{GS} =10) (Note 1)	T _C =25°C	240		
D	Pulsed Drain Current	T _C = 25°C	See Figure 4	— A	
E _{AS}	Single Pulse Avalanche Energy	(Note 2)	614	mJ	
D	Power Dissipation		357	W	
P _D	Derate Above 25°C		2.38	W/ ^o C	
T _J , T _{STG}	Operating and Storage Temperature		-55 to + 175	°C	
R _{0JC}	Thermal Resistance, Junction to Case		0.42	°C/W	
R _{0JA}	Maximum Thermal Resistance, Junction to Ambient	(Note 3)	43	°C/W	

Notes:

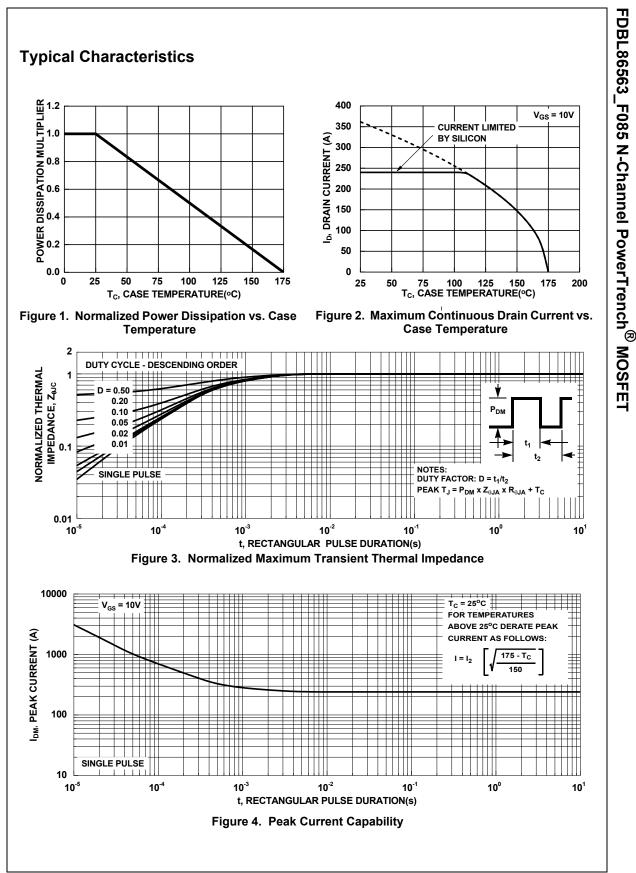
1: Current is limited by silicon.

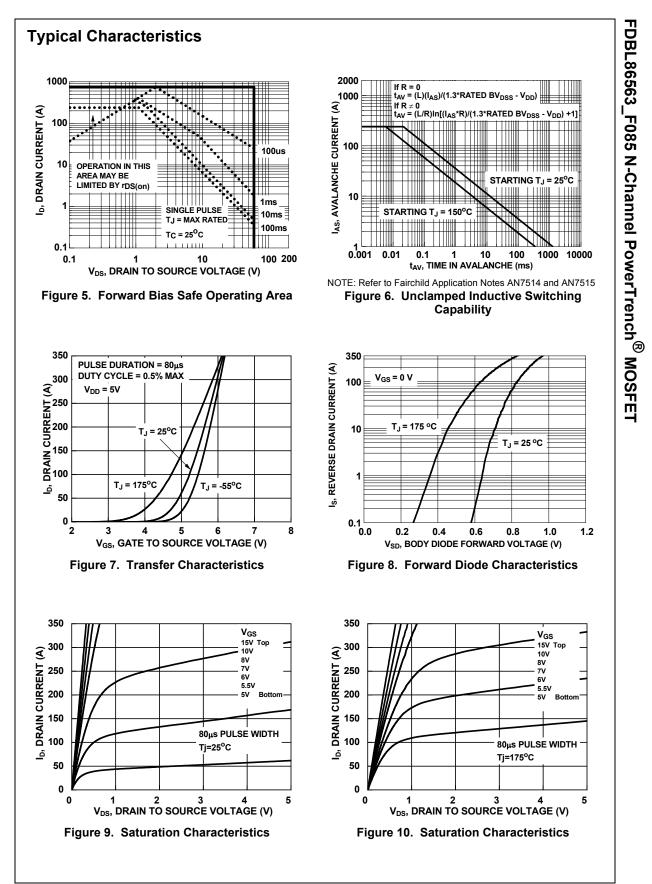
- 2: Starting $T_J = 25^{\circ}$ C, L = 0.3mH, $I_{AS} = 64$ A, $V_{DD} = 60$ V during inductor charging and $V_{DD} = 0$ V during time in avalanche.
- 3: R_{0JA} is the sum of the junction-to-case and case-to-ambient thermal resistance, where the case thermal reference is defined as the solder mounting surface of the drain pins. R_{0JC} is guaranteed by design, while R_{0JA} is determined by the board design. The maximum rating presented here is based on mounting on a 1 in² pad of 2oz copper.

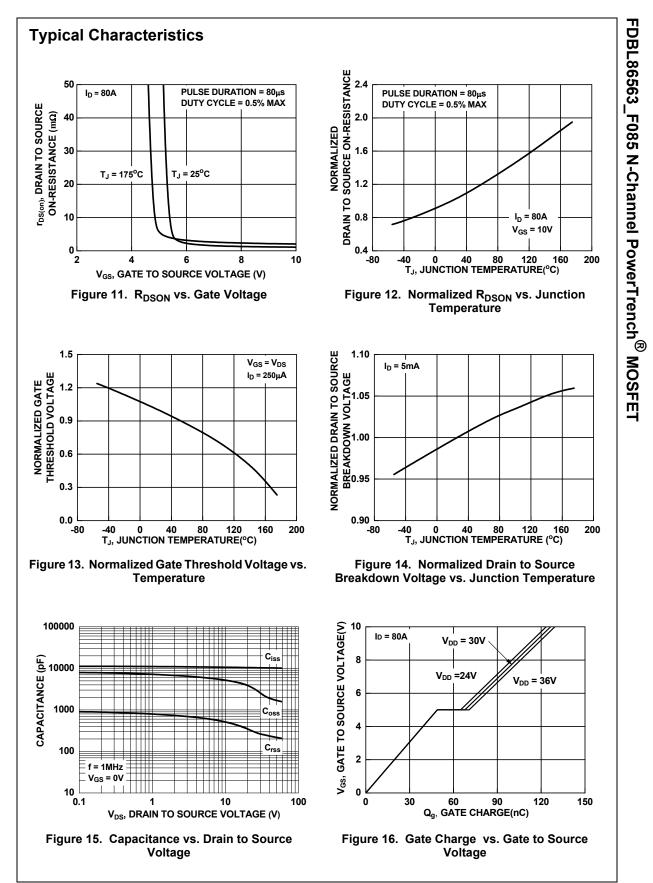
Package Marking and Ordering Information

Device Marking	Device	Package	Reel Size	Tape Width	Quantity
FDBL86563	FDBL86563_F085	MO-299A	13"	24mm	2000 units

Symbol	Parameter	Test Conditions		Min.	Тур.	Max.	Units
-	racteristics						I
B _{VDSS}	Drain-to-Source Breakdown Voltage	I _D = 250μA, V	V _{GS} = 0V	60	-	-	V
	Drain-to-Source Leakage Current	V _{DS} =60V,		-	-	1	μA
IDSS		$V_{GS} = 0V$	$T_{\rm J} = 175^{\rm o}C$ (Note 4)	-	-	1	mA
I _{GSS}	Gate-to-Source Leakage Current	$V_{GS} = \pm 20V$		-	-	±100	nA
On Cha	racteristics						
V _{GS(th)}	Gate to Source Threshold Voltage	$V_{GS} = V_{DS}, I$	_D = 250μA	2.0	2.9	4.0	V
	Drain to Source On Resistance	I _D = 80A,		-	1.1	1.5	mΩ
R _{DS(on)}			$T_{\rm J} = 175^{\rm o}C \text{ (Note 4)}$	-	2.1	2.9	mΩ
C _{iss}	Input Capacitance	$V_{DS} = 30V, V_{GS} = 0V,$		-	10300	-	рF
		$V_{DS} = 30V, V_{GS} = 0V,$ f = 1MHz		-		-	
C _{oss}	Output Capacitance			-	2590	-	pF
C _{rss}	Reverse Transfer Capacitance			-	270	-	pF
R _g	Gate Resistance	f = 1MHz	0) (-	4.3	-	Ω
Q _{g(ToT)}	Total Gate Charge at 10V	$V_{GS} = 0$ to 1	• 00 • • •	-	130	169	nC
Q _{g(th)}	Threshold Gate Charge	V_{GS} = 0 to 2	V I _D = 80A	-	19	-	nC
Q _{gs}	Gate-to-Source Gate Charge		-	-	48	-	nC
Q _{gd} Switchi	Gate-to-Drain "Miller" Charge			-	20	-	nC
	Turn-On Time			-	_	160	ns
t _{on}	Turn-On Delay			_	30	-	ns
t _{d(on)} t _r	Rise Time	V _{DD} = 30V,	- = 80A	_	77	-	ns
t _{d(off)}	Turn-Off Delay	V _{DD} = 30V, V _{GS} = 10V,	$R_{GEN} = 6\Omega$	-	78	-	ns
t _f	Fall Time				57	-	ns
t _{off}	Turn-Off Time			-	-	200	ns
	ource Diode Characteristics						
V _{SD}	Source-to-Drain Diode Voltage	I _{SD} =80A, V	_{GS} = 0V	-	-	1.25	V
• SD		I _{SD} = 40A, ∨	/ _{GS} = 0V	-	-	1.2	V
t _{rr}	Reverse-Recovery Time		_{SD} /dt = 100A/μs,	-	94	140	ns
Q _{rr}	Reverse-Recovery Charge	V _{DD} =48V			131	200	nC









TRADEMARKS

The following includes registered and unregistered trademarks and service marks, owned by Fairchild Semiconductor and/or its global subsidiaries, and is not intended to be an exhaustive list of all such trademarks.

AccuPower TM AttitudeEngine TM Awinda [®] AX-CAP [®] * BitSiC TM Build it Now TM CorePLUS TM CorePOWER TM CorePOWER TM CORECTION COLOTION COLOTION COLOTION COLOTION COLOTION COSPARK [®] EfficentMax TM ESBC TM Fairchild [®] Fairchild [®] Fairchild [®] Fairchild [®] FastCore TM FAST [®] FastVCore TM FEIBench TM FPS TM	F-PFS [™] FRFET [®] Global Power Resource SM Green Bridge [™] Green FPS [™] GTO [™] IntelliMAX [™] ISOPLANAR [™] Marking Small Speakers Sound Lou and Better [™] MegaBuck [™] MicroPLANAR [™] MicroPET [™] MicroPak [™] MicroPak [™] MicroPak [™] MicroPak [™] MicroPak [™] MillerDrive [™] MotionMax [™] MotionGrid [®] MTI [®] MTX [®] MVN [®] WSaver [®] OptoHIT [™] OPTOLOGIC [®]	OPTOPLANAR [®] Power Supply WebDesigner [™] PowerTrench [®] PowerXS [™] Programmable Active Droop [™] QFET [®] QS [™] Quiet Series [™] RapidConfigure [™] Saving our world, 1mW/W/kW at a time [™] SignalWise [™] SmartMax [™] SMART START [™] Solutions for Your Success [™] SPM [®] STEALTH [™] SuperFET [®] SuperSOT [™] -8 SuperSOT [™] -8 SupreMOS [®] SyncFET [™] Sync-Lock [™]	For the set of the s
--	---	--	--

*Trademarks of System General Corporation, used under license by Fairchild Semiconductor.

DISCLAIMER

FAIRCHILD SEMICONDUCTOR RESERVES THE RIGHT TO MAKE CHANGES WITHOUT FURTHER NOTICE TO ANY PRODUCTS HEREIN TO IMPROVE RELIABILITY, FUNCTION, OR DESIGN. TO OBTAIN THE LATEST, MOST UP-TO-DATE DATASHEET AND PRODUCT INFORMATION, VISIT OUR WEBSITE AT <u>HTTP:///WWW.FAIRCHILDSEMI.COM</u>. FAIRCHILD DOES NOT ASSUME ANY LIABILITY ARISING OUT OF THE APPLICATION OR USE OF ANY PRODUCT OR CIRCUIT DESCRIBED HEREIN; NEITHER DOES IT CONVEY ANY LICENSE UNDER ITS PATENT RIGHTS, NOR THE RIGHTS OF OTHERS. THESE SPECIFICATIONS DO NOT EXPAND THE TERMS OF FAIRCHILD'S WORLDWIDE TERMS AND CONDITIONS, SPECIFICALLY THE WARRANTY THEREIN, WHICH COVERS THESE PRODUCTS.

LIFE SUPPORT POLICY

FAIRCHILD'S PRODUCTS ARE NOT AUTHORIZED FOR USE AS CRITICAL COMPONENTS IN LIFE SUPPORT DEVICES OR SYSTEMS WITHOUT THE EXPRESS WRITTEN APPROVAL OF FAIRCHILD SEMICONDUCTOR CORPORATION.

As used here in:

- Life support devices or systems are devices or systems which, (a) are intended for surgical implant into the body or (b) support or sustain life, and (c) whose failure to perform when properly used in accordance with instructions for use provided in the labeling, can be reasonably expected to result in a significant injury of the user.
- A critical component in any component of a life support, device, or system whose failure to perform can be reasonably expected to cause the failure of the life support device or system, or to affect its safety or effectiveness.

ANTI-COUNTERFEITING POLICY

Fairchild Semiconductor Corporation's Anti-Counterfeiting Policy. Fairchild's Anti-Counterfeiting Policy is also stated on our external website, www.Fairchildsemi.com, under Sales Support.

Counterfeiting of semiconductor parts is a growing problem in the industry. All manufactures of semiconductor products are experiencing counterfeiting of their parts. Customers who inadvertently purchase counterfeit parts experience many problems such as loss of brand reputation, substandard performance, failed application, and increased cost of production and manufacturing delays. Fairchild is taking strong measures to protect ourselves and our customers from the proliferation of counterfeit parts. Fairchild strongly encourages customers to purchase Fairchild parts either directly from Fairchild or from Authorized Fairchild Distributors who are listed by country on our web page cited above. Products customers buy either from Fairchild directly or from Authorized Fairchild Distributors are genuine parts, have full traceability, meet Fairchild's quality standards for handing and storage and provide access to Fairchild's full range of up-to-date technical and product information. Fairchild and our Authorized Distributors will stand behind all warranties and will appropriately address and warranty issues that may arise. Fairchild will not provide any warranty coverage or other assistance for parts bought from Unauthorized Sources. Fairchild is committed to combat this global problem and encourage our customers to do their part in stopping this practice by buying direct or from authorized distributors.

PRODUCT STATUS DEFINITIONS

Definition of Terms

Datasheet Identification	Product Status	Definition
Advance Information	Formative / In Design	Datasheet contains the design specifications for product development. Specifications may change in any manner without notice.
Preliminary	First Production	Datasheet contains preliminary data; supplementary data will be published at a later date. Fairchild Semiconductor reserves the right to make changes at any time without notice to improve design.
No Identification Needed	Full Production	Datasheet contains final specifications. Fairchild Semiconductor reserves the right to make changes at any time without notice to improve the design.
Obsolete	Not In Production	Datasheet contains specifications on a product that is discontinued by Fairchild Semiconductor. The datasheet is for reference information only.
		F

Mouser Electronics

Authorized Distributor

Click to View Pricing, Inventory, Delivery & Lifecycle Information:

Fairchild Semiconductor: FDBL86563_F085