

November 2014

FJP13007 High Voltage Fast-Switching NPN Power Transistor

Features

- High Voltage High Speed Power Switch Application
- High Voltage Capability
- · High Switching Speed
- · Suitable for Electronic Ballast and Switching Mode Power Supply



.Base 2.Collector 3.Emitter

Ordering Information

| Part Number | Top Mark | Package | Packing Method |
|-------------------|----------|--------------------------|----------------|
| FJP13007TU | J13007 | TO-220 3L (Dual Gauge) | Rail |
| FJP13007H1TU | J13007-1 | TO-220 3L (Single Gauge) | Rail |
| FJP13007H1TU_F080 | J13007-1 | TO-220 3L (Dual Gauge) | Rail |
| FJP13007H2TU | J13007-2 | TO-220 3L (Dual Gauge) | Rail |
| FJP13007H2TU_F080 | J13007-2 | TO-220 3L (Dual Gauge) | Rail |

Absolute Maximum Ratings

Stresses exceeding the absolute maximum ratings may damage the device. The device may not function or be operable above the recommended operating conditions and stressing the parts to these levels is not recommended. In addition, extended exposure to stresses above the recommended operating conditions may affect device reliability. The absolute maximum ratings are stress ratings only. Values are at $T_C = 25^{\circ}C$ unless otherwise noted.

| Symbol | Parameter | Value | Unit |
|------------------|---|------------|------|
| V _{CBO} | Collector-Base Voltage | 700 | V |
| V _{CEO} | Collector-Emitter Voltage | 400 | V |
| V _{EBO} | Emitter-Base Voltage | 9 | V |
| I _C | Collector Current (DC) | 8 | А |
| I _{CP} | Collector Current (Pulse) | 16 | А |
| Ι _Β | Base Current (DC) | 4 | А |
| P _C | Collector Dissipation (T _C = 25°C) | 80 | W |
| T_J | Junction Temperature | 150 | °C |
| T _{STG} | Storage Temperature Range | -65 to 150 | °C |

Electrical Characteristics

Values are at $T_C = 25^{\circ}C$ unless otherwise noted.

| Symbol | Parameter | Conditions | Min. | Тур. | Max. | Unit |
|---------------------------|--------------------------------------|--|------|------|------|------|
| BV _{CEO} | Collector-Emitter Breakdown Voltage | $I_C = 10 \text{ mA}, I_B = 0$ | 400 | | | V |
| I _{EBO} | Emitter Cut-Off Current | $V_{EB} = 9 \text{ V}, I_{C} = 0$ | | | 1 | mA |
| h _{FE} 1 | DC Current Gain ⁽¹⁾ | $V_{CE} = 5 \text{ V}, I_{C} = 2 \text{ A}$ | 8 | | 60 | |
| h _{FE} 2 | DC Current Gain ⁽¹⁾ | $V_{CE} = 5 \text{ V}, I_{C} = 5 \text{ A}$ | 5 | | 30 | |
| V _{CE} (sat) Co | Collector-Emitter Saturation Voltage | $I_C = 2 A, I_B = 0.4 A$ | | | 1.0 | |
| | | I _C = 5 A, I _B = 1 A | | | 2.0 | V |
| | | $I_C = 8 \text{ A}, I_B = 2 \text{ A}$ | | | 3.0 | |
| \/ (cat) | Collector Page Saturation Voltage | $I_C = 2 A, I_B = 0.4 A$ | | | 1.2 | V |
| V _{BE} (sat) Col | Collector-Base Saturation Voltage | $I_C = 5 \text{ A}, I_B = 1 \text{ A}$ | | | 1.6 | v |
| f _T | Current Gain Bandwidth Product | $V_{CE} = 10 \text{ V}, I_{C} = 0.5 \text{ A}$ | 4 | | | MHz |
| C _{ob} | Output Capacitance | $V_{CB} = 10 \text{ V, f} = 0.1 \text{ MHz}$ | | 110 | | pF |
| t _{ON} | Turn-On Time | $V_{CC} = 125 \text{ V}, I_{C} = 5 \text{ A},$ | | | 1.6 | μs |
| t _{STG} | Storage Time | $I_{B1} = -I_{B2} = 1 A,$ | | | 3.0 | μs |
| t _F | Fall Time | $R_L = 25 \Omega$ | | | 0.7 | μs |

Note:

1. Pulse test: pw \leq 300 μ s, duty cycle \leq 2%.

h_{FE} Classification

| Classification | H1 | H2 |
|-------------------|---------|---------|
| h _{FE} 1 | 15 ~ 28 | 26 ~ 39 |

Typical Performance Characteristics

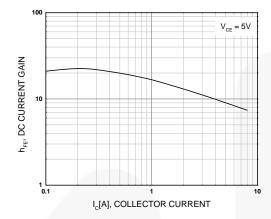


Figure 1. DC Current Gain

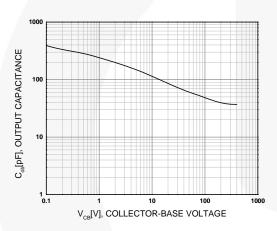


Figure 3. Collector Output Capacitance

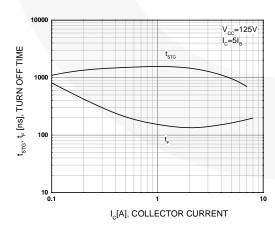


Figure 5. Turn-Off Time

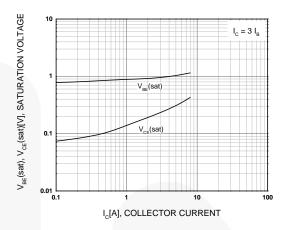


Figure 2. Saturation Voltage

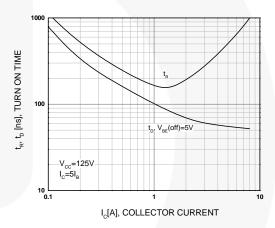


Figure 4. Turn-On Time

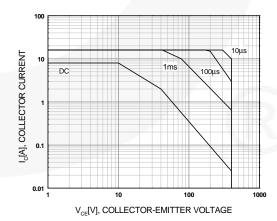


Figure 6. Forward Biased Safe Operating Area

Typical Performance Characteristics (Continued)

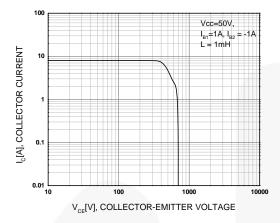


Figure 7. Reverse Biased Safe Operating Area

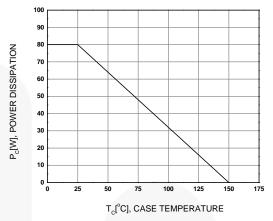


Figure 8. Power Derating







TRADEMARKS

The following includes registered and unregistered trademarks and service marks, owned by Fairchild Semiconductor and/or its global subsidiaries, and is not intended to be an exhaustive list of all such trademarks.

AccuPower™ F-PFS™ AttitudeEngine™ FRFET®

Global Power ResourceSM Awinda[®] AX-CAP®*

GreenBridge™ BitSiC™ Green FPS™ Build it Now™ Green FPS™ e-Series™

CorePLUS™ Gmax™ CorePOWER™ $\mathsf{GTO}^{\mathsf{TM}}$ CROSSVOLT™ IntelliMAX™ CTL™ ISOPLANAR™

Current Transfer Logic™ Making Small Speakers Sound Louder

DEUXPEED® and Better™ Dual Cool™ MegaBuck™ EcoSPARK® MIČROCOUPLER™ EfficientMax™ MicroFET™

MicroPak™ MicroPak2™ MillerDrive™ MotionMax™ Fairchild Semiconductor®

MotionGrid® FACT Quiet Series™ MTi[®] FACT[®] MTx® FastvCore™ MVN® FETBench™ mWSaver® FPS™ OptoHiT™ OPTOLOGIC® OPTOPLANAR®

Power Supply WebDesigner™ PowerTrench®

PowerXSTI

Programmable Active Droop™ OFFT

QS™ Quiet Series™ RapidConfigure™

Saving our world, 1mW/W/kW at a time™

SignalWise™ SmartMax™ SMART START™

Solutions for Your Success™

SPM® STEALTH™ SuperFET® SuperSOT™-3 SuperSOT™-6 SuperSOT™-8 SupreMOS® SyncFET™ Sync-Lock™

SYSTEM SYSTEM TinyBoost[®] TinyBuck[®] TinyCalc™ TinyLogic[®] TINYOPTO™

TinvPower™ TinyPWM™ TinyWire™ TranSiC™ TriFault Detect™

TRUECURRENT®* սSerDes™

UHC Ultra FRFET™

UniFET™ VCX™ VisualMax™ VoltagePlus™ XSTM. Xsens™ 仙童®

ESBC™

-®

Fairchild®

FAIRCHILD SEMICONDUCTOR RESERVES THE RIGHT TO MAKE CHANGES WITHOUT FURTHER NOTICE TO ANY PRODUCTS HEREIN TO IMPROVE RELIABILITY, FUNCTION, OR DESIGN. TO OBTAIN THE LATEST, MOST UP-TO-DATE DATASHEET AND PRODUCT INFORMATION, VISIT OUR <u>AIRCHILDSEMI.COM.</u> FAIRCHILD DOES NOT ASSUME ANY LIABILITY ARISING OUT OF THE APPLICATION OR USE OF ANY PRODUCT OR CIRCUIT DESCRIBED HEREIN; NEITHER DOES IT CONVEY ANY LICENSE UNDER ITS PATENT RIGHTS, NOR THE RIGHTS OF OTHERS. THESE SPECIFICATIONS DO NOT EXPAND THE TERMS OF FAIRCHILD'S WORLDWIDE TERMS AND CONDITIONS, SPECIFICALLY THE WARRANTY THEREIN, WHICH COVERS THESE PRODUCTS.

Unless otherwise specified in this data sheet, this product is a standard commercial product and is not intended for use in applications that require extraordinary levels of quality and reliability. This product may not be used in the following applications, unless specifically approved in writing by a Fairchild officer: (1) automotive or other transportation, (2) military/aerospace, (3) any safety critical application - including life critical medical equipment - where the failure of the Fairchild product reasonably would be expected to result in personal injury, death or property damage. Customer's use of this product is subject to agreement of this Authorized Use policy. In the event of an unauthorized use of Fairchild's product, Fairchild accepts no liability in the event of product failure. In other respects, this product shall be subject to Fairchild's Worldwide Terms and Conditions of Sale, unless a separate agreement has been signed by both Parties.

ANTI-COUNTERFEITING POLICY

Fairchild Semiconductor Corporation's Anti-Counterfeiting Policy. Fairchild's Anti-Counterfeiting Policy is also stated on our external website, www.fairchildsemi.com,

Counterfeiting of semiconductor parts is a growing problem in the industry. All manufacturers of semiconductor products are experiencing counterfeiting of their parts. Customers who inadvertently purchase counterfeit parts experience many problems such as loss of brand reputation, substandard performance, failed applications, and increased cost of production and manufacturing delays. Fairchild is taking strong measures to protect ourselves and our customers from the proliferation of counterfeit parts. Fairchild strongly encourages customers to purchase Fairchild parts either directly from Fairchild or from Authorized Fairchild Distributors who are listed by country on our web page cited above. Products customers buy either from Fairchild directly or from Authorized Fairchild Distributors are genuine parts, have full traceability, meet Fairchild's quality standards for handling and storage and provide access to Fairchild's full range of up-to-date technical and product information. Fairchild and our Authorized Distributors will stand behind all warranties and will appropriately address any warranty issues that may arise. Fairchild will not provide any warranty coverage or other assistance for parts bought from Unauthorized Sources. Fairchild is committed to combat this global problem and encourage our customers to do their part in stopping this practice by buying direct or from authorized distributors.

PRODUCT STATUS DEFINITIONS

Definition of Terms

| Deminition of Terms | | |
|--------------------------|-----------------------|---|
| Datasheet Identification | Product Status | Definition |
| Advance Information | Formative / In Design | Datasheet contains the design specifications for product development. Specifications may change in any manner without notice. |
| Preliminary | First Production | Datasheet contains preliminary data; supplementary data will be published at a later date. Fairchild Semiconductor reserves the right to make changes at any time without notice to improve design. |
| No Identification Needed | Full Production | Datasheet contains final specifications. Fairchild Semiconductor reserves the right to make changes at any time without notice to improve the design. |
| Obsolete | Not In Production | Datasheet contains specifications on a product that is discontinued by Fairchild Semiconductor. The datasheet is for reference information only. |

Rev 177

^{*} Trademarks of System General Corporation, used under license by Fairchild Semiconductor.

Mouser Electronics

Authorized Distributor

Click to View Pricing, Inventory, Delivery & Lifecycle Information:

Fairchild Semiconductor:

<u>FJP13007H1TU</u> <u>FJP13007</u> <u>FJP13007H2TU</u> <u>FJP13007H2</u> <u>FJP13007H1</u> <u>FJP13007TU</u> <u>FJP13007TU</u> <u>FJP13007H2TU_F080</u> FJP13007H1TU_F080 FJP13007H2TU_F138